

SUCCESS STORY FELDA (MALAYSIA)

MOHD NOR KAILANY





RSPO Certified
Transforming the market. Together.

CONTENTS

- Land Development Poverty Alleviation
- Land title/holding (ownership)
- Social activities
- Settlers income
- Settlers management in FELDA
- Sustainable growth

CREATION OF FELDA

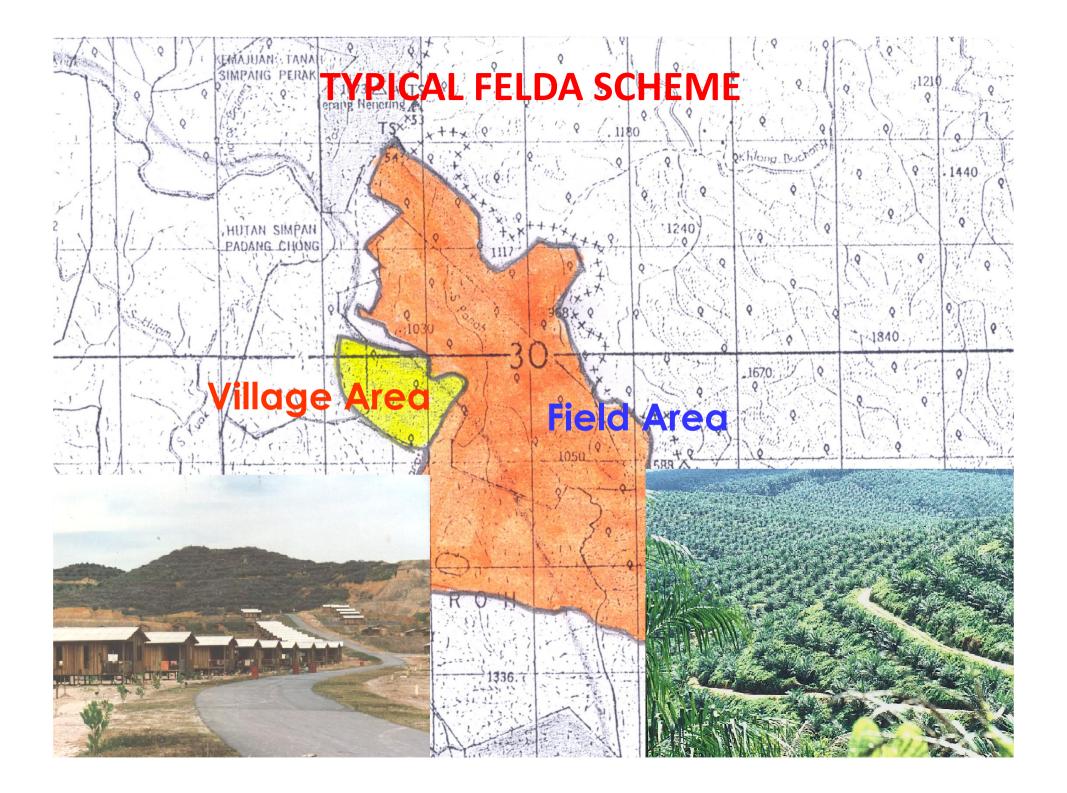
- The creation of FELDA was one of the most important development in history of Malaysia.
- In opening land and managing settlers (smallholders), it was guided by two basic principle: "giving opportunities to the landless" and "the best land for the right people".

AREA DEVELOPED

	2011			
TYPES OF CROP	AREA (HA)	CROP %	AREA %	
Oil Palm	723,394	89.2	84.8	
Rubber	85,375	10.5	10.0	
Others	2,371	0.3	0.3	
CROP TOTAL	811,140	100.0	95.1	
Settler Community	42,173	-	4.9	
TOTAL AREA	853,313	-	100.0	

FELDA SETTLERS

	Region	No. of	No. of Settlers		
No.		Schemes	Oil Palm	Rubber	Total
1	Raja Alias	49	6,846	9,583	16,429
2	Johor Bahru	42	17,304	247	17,551
3	Kuantan	42	15,049	0	15,049
4	Mempaga	36	11,815	1,303	13,118
5	Jengka	37	13,636	1,320	14,956
6	Segamat	36	7,980	3,440	11,420
7	Terengganu	21	7,133	330	7,463
8	Trolak	21	5,876	1,967	7,843
9	Alor Star	13	108	3,934	4,042
10	Gua Musang	11	3,115	0	3,115
11	Sahabat	9	1,649	0	1,649
	Total	317	90,511	22,124	112,635



LAND HOLDING POLICY


- Individual land title to settlers after completion of loan repayment
 - 1,000 square meter of residential area.
 - √ 4 hectares of field







TRANSFORMING FELDA SETTLERS







Before and Now



CURRENT FELDA SCHEME










PUBLIC AMENITIES










SOCIAL PROGRAM

- Education for younger generation
- Health
- Community Activities
- Religious Activities
- Recreation
 - Sport
 - Cultural





AVERAGE SETTLERS INCOME

	OIL PALM		
YEARS	GROSS (RM)	NET (RM)	
2000	758	671	
2001	742	707	
2002	1,030	945	
2003	1,234	1,009	
2004	1,367	1,088	
2005	1,109	859	
2006	1,386	1,114	
2007	2,221	1,930	
2008	3,278	2,930	
2009	2,460	2,219	
2010	3,236	3,047	

SETTLERS PARTICIPATION IN MANAGEMENT

National Level

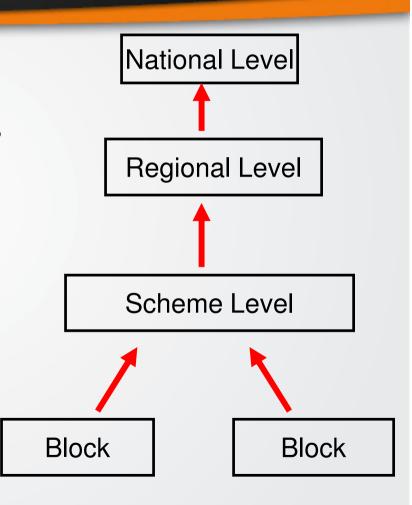
- Decide on policy matters
- Decide yearly programmes
- Quarterly meetings
- Region representatives

Regional Level

- Scheme representatives
- Decide on programmes

Scheme Level

- Monthly meeting
- Execute programmes





SUSTAINABLE GROWTH - CERTIFIED SPO

Member	Country	Mills	Oil (mt)	Kernels (mt)
United Plantations Bhd	Malaysia	6	189,980	50,922
New Britain Palm Oil Ltd	PNG	5	310,405	67,279
New Britain Palm Oil Ltd	SI	1	28,830	7,630
Sime Darby Plantation Sdn Bhd	Malaysia	29	960,136	241,177
Sime Darby Plantation Sdn Bhd	Indonesia	8	339,308	70,627
Kulim (Malaysia) Berhad	Malaysia	3	105,536	31,397
Wilmar International Ltd - PPB Oil Palms Berhad	Malaysia	8	305,632	66,598
Wilmar International Ltd - PT Mustika Sembuluh, PT Milano, PT Kencana Sawit, PT Tania Selatan, PT Kerry Sawit	Indonesia	5	212,148	43,468
PT Musim Mas	Indonesia	2	152,310	36,416
PT PP London Sumatra Indonesia Tbk	Indonesia	4	169,480	30,017
IOI Group	Malaysia	7	402,808	94,058
SIPEF: HOPL	PNG	2	91,720	15,236
SIPEF: PT Agromuko, PT Tolan Tiga	Indonesia	4	157,000	37,000
Cargill: PT Hindoli ,PT Hindoli SS	Indonesia	2	150,024	33,434
Kuala Lumpur Kepong Berhad: KDC	Malaysia	5	204,574	51,208
JC Chang Group - Carotino Sdn Bhd	Malaysia	1	30,300	7,700
PT Bakrie Sumatera Tbk	Indonesia	1	36,438	7,438
PT Agrowiratama, PT MAS & GAP, PT Sukajadi SM	Indonesia	3	218,510	49,405
PT Berkat Sawit Sejati	Indonesia	1	64,305	13,930
Felda	Malaysia	2	102,884	24,391
PI Perkebunan Nusantara III, IV	Indonesia	4	118,228	20,900
PT Inti Indosawit Subur, Ukui I & II	Indonesia	4	91,166	21,014
PT First Mujur Plantation & Industry	Indonesia	1	63,000	15,000
Keresa Plantations	Malaysia	1	33,874	5,758
Daabon - CI Tequendama	Colombia	1	27,000	2,000
PT Sahabat Mewah & Makmur	Indonesia	1	65,518	13,977
Johor Corporation	Malaysia	3	92,191	27,689
REA Holding PLC - PT Rea Kaltim	Indonesia	2	127,256	24,614
Sampoerna Agro Group - PT Aek Tarum	Indonesia	1	20,937	5,457
Agropalma Group	Brazil	4	125,793	44,215
Boustead Rimba Nilai Sdn Bhd	Malaysia	1	14,036	3,167
PT Smart - Padang Halaban	Indonesia	1	83,759	14,754

http://www.rspo.org/



Roundtable on Sustainable Palm Oil

SUSTAINABIA

SUSTAINABLE GROWTH - CERTIFIED SPO





RSPO Certified

Transforming the market. Together.



CONCLUSION FELDA'S CONTRIBUTION

- Felda has developed:
 - Oil palm area: 723,394 hectares (16% of the Malaysia)
 - Settlers: 112,635 families
 - Community in 317 schemes
 - Facilities
 - Education for second generation
 - Certified SPO







RSPO Certified
Transforming the market. Together.